

PO PA 2.0 ORGANIZER

An Italian porcelain paver made in USA





Legal Head Office
 Kronos USA
 300 International Boulevard
 Clarksville, Tennessee 37040
 customer.service@kronos-usa.com
 contact@kronos-usa.com
 www.kronos-usa.com

Logistics Branch
 1045 Progress Drive
 Clarksville, Tennessee 37040
 931.919.4861
 logistic@kronos-usa.com

RE-QUALIFY SYSTEM



Re-Qualify System is the Kronos innovative approach to the Green and Eco-Sustainability.

Re-Qualify System is the new philosophy of Kronos, an original approach with the aim to minimize the environmental impact in renovation or new construction projects realized by:

- reducing or fully eliminating the use of adhesives and setting materials;
- reducing or fully eliminating the use of water;
- reducing or fully eliminating any waste resulting from the production cycle.

All the above for a more environmental awareness production cycle and consequently, significant results of both energy and economic savings.

CONTENTS

STONE	04	ICON TRAVERTINE
	20	PENNSYLVANIA
	24	STONE
	30	QUARTZITE
	38	OCEAN STONE
COTTO	44	COTTO
CONCRETE	46	PRIMA MATERIA
	52	MONOCROMATICA
	64	TERRAZZO
WOOD	74	TEX WOOD
	80	TIMBER WOOD

KRONOS GREEN APPROACH



CO2 REDUCTION

In the last 10 years Kronos has reduced its CO2 emissions by no less than 17%. New investments for a further reduction are planned, using techniques for reutilizing heat generated during the production process and creating energy by cogeneration.

GREEN ENERGY

Kronos uses Green Energy. All electricity used at Kronos plants is obtained from cogeneration and hydroelectric power station.

RECYCLING PROCESS: ZERO WASTE

Kronos tiles are produced following a specific process that allows the addition of recycle content to the layer body of the tiles. This makes possible for Kronos to use pre-and-post consumer waste to create a body layer and thus a high quality tile. Kronos tiles and slabs consist of 45% recycled material, depending on the product.

The pre-consumer recycling system is 100%.

Post-consumer recycling content levels as much as 3%.

LOCAL RAW MATERIALS

Kronos obtains most of its natural raw materials for tile production in the American territory.

All the raw materials come from a radius of 800 Km/ 500 MI from the production plants.

H2O MANAGEMENT AND PURIFICATION

All waste-water is reused through the manufacturing process, this is already 100%.

RECYCLED/RECYCLABLE PACKING MATERIAL

All our paper packaging materials are made from recycled paper and are further recyclable.

Kronos uses "Heat treatment certified pallets" that are disinfected by heat and not by poisonous gas.

LIFE CYCLE ASSESSMENT

The Life Cycle Assessment (LCA) is also known as an "eco-balance" or cradle-to-grave-analysis and it's the investigation and evaluation of the environmental impact of a given product or service caused or necessitated by its existence.

Kronos tiles and slabs have a very long-life cycle. From a technical point of view, Kronos tiles and slabs may be used for many hundreds of years without losing their looks or their technical quality.

Innovation and design play a major role at Kronos.

Kronos has developed specific systems to install its Porcelain Pavers without cement, glues, mortar or other setting materials both on floors and walls. It is no longer necessary to grout the joint line between Kronos Porcelain Pavers as our products can be dry settled.

The elimination of setting materials allows significant savings in terms of costs of transportation and time for the installation.

The job sites are immediately available after the Kronos Porcelain Pavers are dry installed, while the use of traditional setting materials requests time and cure after the collocation. Kronos Porcelain Pavers dry installation also significantly reduces the creation of dusts and pollutants. People living in spaces where the Kronos Porcelain Pavers are laid, are less prone to allergies and respiratory problems that may be caused by breathing residual dusts and moisture caused by traditional settings methods.

INTENDED USES

POPA 2.0 is a product with high aesthetic and technical characteristics, adaptable and functional for any outdoor environment.

COMMERCIAL AREAS:

Dehors, swimming-pools, beach resorts, walkways, pathways, events and exhibitions, parking lots, etc...

RESIDENCIAL AREAS:

Patios, terraces, gazebos, swimming-pools, oriental gardens, stairs, rooftop, car parks, etc...

LEED CREDITS



WHY CHOOSE POPA 2.0?

Kronos Porcelain Pavers are produced in the U.S., the manufacturing plants are located in Tennessee. The factory is member of the U.S. Green Building Council, which is an organization that promotes buildings that are environmentally responsible, profitable and healthy places to live and work.

RECYCLED CONTENT, MR Credit 4.1 and 4.2 (2 LEED points)

Kronos USA products are produced with 35% of pre-consumer recycled materials.

REGIONAL MATERIALS, MR Credit 5.2 (2 LEED points are granted if the use of local raw material is equal to 20% of the total value of the raw materials).

These Credits are applicable for buildings constructed within 500 miles (804.5 km) from the factory.

The 55% of whole Kronos USA raw materials are quarried in the 500 miles radius. Therefore Kronos USA products contribute for 49% of their value to the LEED Credits of this Section.

HEAT ISLAND EFFECT (Non roof), SS Credit 7.1 (1 LEED point)

The great majority of Kronos USA products do not contribute to change the energy balance of the environments where installed. They do not produce any Urban Heat Island Effect, thanks to its very good physical properties Solar Reflectance Index SRI ≥ 29.

LOW EMITTING MATERIALS, EQ Credit 4.2 (1 LEED point)

No traces of VOC (Volatile Organic Compounds) are present in Kronos USA tiles (as certified by the external labs in charge of the tests).

INNOVATION IN DESIGN, ID Credit 1.1-1.4 (1-4 LEED points)

Kronos USA tiles are produced in manufacturing plants which have got the prestigious ecological mark ECOLABEL (EU Regulation 2002/272/EC).

These plants have the environmental management systems compliant to ISO 14001:2004 and EMAS (European Council Regulation 761/2001).

These environmental standards guarantee excellence in terms of:

- safeguard of the environment;
- continuous improvement of the environmental performances of Kronos USA products and manufacturing sites;
- healthcare of Kronos USA workers and customers.

- Lighter and easier to handle than concrete blocks
- Superior in fire resistance and durability to wood tiles
- Superior in strength and impact resistance to ceramic tiles
- Supports over 2000lb
- More cost effective than grating or grid structures for elevated paving installations
- Resistant to damage by frost, snow, ice and heat (-40°F - 210°F)
- Removable and reusable
- Available in a broad range of colors/styles
- Installation on single ply membranes
- Massive over life cost savings
- Inspectable and removable
- Easy to install
- Easy to clean stain, chemical and salt resistant
- Fade resistant
- Slip resistant and quick draining
- Virtually no maintenance
- Thermal insulation (hot/cold)
- The slight gap between gres slabs allows a quick water drainage
- Best acoustic
- Insulation
- It allows for planar and uniform surfaces with no uneven levels or visible water drainage systems (grids or water discharge pipes).
- Less load bearing in attics and on balconies as the last layer of concrete and glue is not necessary

ICON TRAVERTINE | *Tivoli's Avorio*

CROSS CUT



3/4" thickness

V3 moderate variation



US7969
23 1/2" x 47 1/8" rectified
60 x 120 cm



US7954
23 1/2" x 23 1/2" rectified
60 x 60 cm



1100460
11 3/4" x 23 1/2" rectified
30 x 60 cm



US7960
11 3/4" x 11 3/4" rectified
30 x 30 cm



An Italian porcelain paver made in USA

ICON TRAVERTINE | *Tivoli's Crema*

CROSS CUT



3/4" thickness

V3 moderate variation



US7970
23 1/2" x 47 1/2" rectified
60 x 120 cm




US7956
23 1/2" x 23 1/2" rectified
60 x 60 cm



1100462
11 3/4" x 23 1/2" rectified
30 x 60 cm



US7962
11 3/4" x 11 3/4" rectified
30 x 30 cm



An Italian porcelain paver made in USA

ICON TRAVERTINE | *Tivoli's Walnut*

CROSS CUT



3/4" thickness

V3 moderate variation



US7971
 23 1/2" x 47 1/6" rectified
 60 x 120 cm



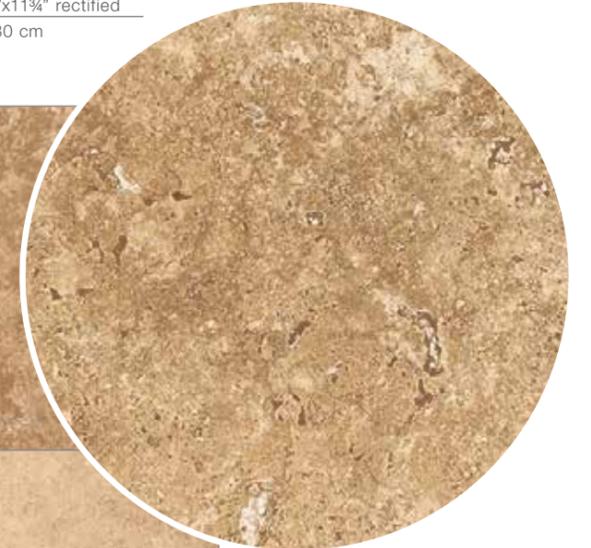
US7955
 23 1/2" x 23 1/2" rectified
 60 x 60 cm



1100461
 11 3/4" x 23 1/2" rectified
 30 x 60 cm



US7961
 11 3/4" x 11 3/4" rectified
 30 x 30 cm



An Italian porcelain paver made in USA

ICON TRAVERTINE | *Andes Silver*

CROSS CUT



3/4" thickness

V4
substantial
variation



US7966
23 1/2" x 47 1/8" rectified
60x120 cm



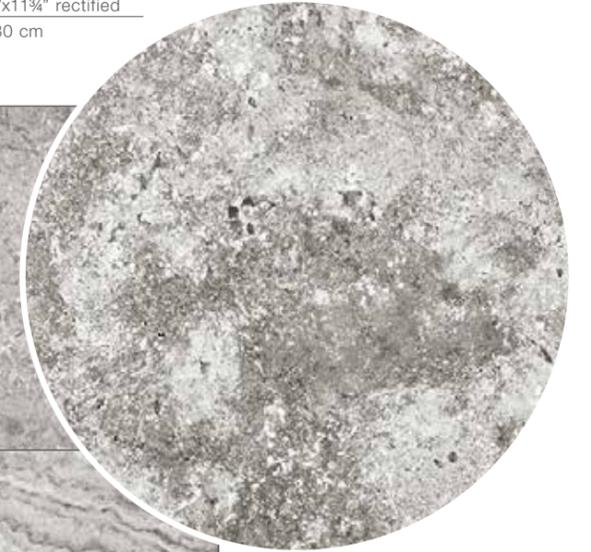
US7957
23 1/2" x 23 1/2" rectified
60x60 cm



1100463
11 3/4" x 23 1/2" rectified
30x60 cm



US7963
11 3/4" x 11 3/4" rectified
30x30 cm



An Italian porcelain paver made in USA

ICON TRAVERTINE | *Andes Shell*

CROSS CUT



3/4" thickness

V4 substantial variation



US7967
23 1/2" x 47 1/6" rectified
60 x 120 cm



US7958
23 1/2" x 23 1/2" rectified
60 x 60 cm



1100464
11 3/4" x 23 1/2" rectified
30 x 60 cm



US7964
11 3/4" x 11 3/4" rectified
30 x 30 cm



An Italian porcelain paver made in USA

ICON TRAVERTINE | *Andes Cappuccino*

CROSS CUT



3/4" thickness

V4 substantial variation



US7968
23 1/2" x 47 1/8" rectified
60 x 120 cm



US7959
23 1/2" x 23 1/2" rectified
60 x 60 cm



1100465
11 3/4" x 23 1/2" rectified
30 x 60 cm



US7965
11 3/4" x 11 3/4" rectified
30 x 30 cm



An Italian porcelain paver made in USA

ICON TRAVERTINE | Pearl

VEIN CUT
ITALIAN



3/4" thickness

V2
slight
variation



US7943
23½"x47½" rectified
60x120 cm



US7908
23½"x 23½" rectified
60x60 cm



1100015
11¾"x 23½" rectified
30x60 cm



US7944
11¾"x11¾" rectified
30x30 cm



An italian porcelain paver made in USA

ICON TRAVERTINE | *River*

VEIN CUT
ITALIAN



3/4" thickness

V2
slight
variation



US7945
23 1/2" x 47 1/6" rectified
60 x 120 cm



US7909
23 1/2" x 23 1/2" rectified
60 x 60 cm



1100016
11 3/4" x 23 1/2" rectified
30 x 60 cm



US7942
11 3/4" x 11 3/4" rectified
30 x 30 cm



An italian porcelain paver made in USA

PENNSYLVANIA | Full Color Cleft Pattern



3/4" thickness

V4 substantial variation



US7920
 23 1/2" x 47 1/8" rectified
 60 x 120 cm



US7916
 23 1/2" x 23 1/2" rectified
 60 x 60 cm



1100457
 11 3/4" x 23 1/2" rectified
 30 x 60 cm



US7918
 11 3/4" x 11 3/4" rectified
 30 x 30 cm



US7922
 11 3/4" x 47 1/8" rectified
 30 x 120 cm



Cleft Pattern

An Italian porcelain paver made in USA

PENNSYLVANIA | *True Blue Thermal Pattern*



3/4" thickness

V3 moderate variation



US7921
 23½"x47½" rectified
 60x120 cm



US7917
 23½"x 23½" rectified
 60x60 cm



1100458
 11¾" x 23½" rectified
 30x60 cm



US7919
 11¾"x11¾" rectified
 30x30 cm



US7923
 11¾"x47½" rectified
 30x120 cm



Thermal Pattern

An italian porcelain paver made in USA

STONE | Moonstone



3/4" thickness


v2 slight variation



US7903
 23½" x 23½" rectified
 60x60 cm



1100013
 11¾" x 23½" rectified
 30x60 cm



An Italian porcelain paver made in USA

STONE | Creamstone



3/4" thickness

v2 slight variation



US7904
 23½" x 23½" rectified
 60x60 cm



1100014
 11¾" x 23½" rectified
 30x60 cm



US7940
 11¾" x 11¾" rectified
 30x30 cm



STONE | *Multicolor*





 3/4" thickness

 **V4**
substantial
variation



US6024
23½" x 23½" rectified
60x60 cm



An Italian porcelain paver made in USA

QUARTZITE | *Crystal White*



3/4" thickness

V3 moderate variation



US7907
 23½" x 23½" rectified
 60x60 cm



1100017
 11¾" x 23½" rectified
 30x60 cm



QUARTZITE | *Sandy Island*



3/4" thickness

V3 moderate variation



US7910
 23½" x 23½" rectified
 60x60 cm



1100018
 11¾" x 23½" rectified
 30x60 cm



QUARTZITE | *Laguna*



3/4" thickness

V3 moderate variation



US7915
 23 1/2" x 23 1/2" rectified
 60x60 cm



An italian porcelain paver made in USA

QUARTZITE | *Cloud*



3/4" thickness


V3 moderate variation



US7914
 23½" x 23½" rectified
 60x60 cm



OCEAN STONE | *White Cool*



3/4" thickness


v2
slight
variation



US7911
 23½" x 23½" rectified
 60x60 cm



1100019
 11¾" x 23½" rectified
 30x60 cm



OCEAN STONE | *Black*



3/4" thickness

v2
slight
variation



US7912
 23½" x 23½" rectified
 60x60 cm



1100021
 11¾" x 23½" rectified
 30x60 cm



OCEAN STONE | *Tan*



3/4" thickness

v2 slight variation



US7913
 23½" x 23½" rectified
 60x60 cm



1100020
 11¾" x 23½" rectified
 30x60 cm



COTTO



3/4" thickness


V3 moderate variation




US7924
 23½" x 23½" rectified
 60x60 cm



1100022
 11¾" x 23½" rectified
 30x60 cm



PRIMA MATERIA | *Cemento*



3/4" thickness

V2
slight
variation



US8098
 23 1/2" x 47 1/6" rectified
 60 x 120 cm



US8062
 23 1/2" x 23 1/2" rectified
 60 x 60 cm



PRIMA MATERIA | *Cenere*



3/4" thickness


V2
slight
variation



US8097
 23 1/2" x 47 1/6" rectified
 60 x 120 cm



US8063
 23 1/2" x 23 1/2" rectified
 60 x 60 cm



PRIMA MATERIA | Sandalo



3/4" thickness


v2
slight
variation




US8099
 23 1/2" x 47 1/6" rectified
 60 x 120 cm



US8064
 23 1/2" x 23 1/2" rectified
 60 x 60 cm




MONOCROMATICA | *Bone*



3/4" thickness


V1
uniform
appearance




US7938
 23½" x 23½" rectified
 60x60 cm



1100032
 11¾" x 23½" rectified
 30x60 cm



MONOCROMATICA | Ash



3/4" thickness


V1 uniform appearance




US7937
 23 1/2" x 23 1/2" rectified
 60x60 cm



1100031
 11 3/4" x 23 1/2" rectified
 30x60 cm



MONOCROMATICA | *Basalt*



3/4" thickness


V1
uniform
appearance



US7936
 23 1/2" x 23 1/2" rectified
 60x60 cm



1100030
 11 3/4" x 23 1/2" rectified
 30x60 cm




MONOCROMATICA | Sand



3/4" thickness


V1 uniform appearance




US7935
 23½" x 23½" rectified
 60x60 cm



1100029
 11¾" x 23½" rectified
 30x60 cm



MONOCROMATICA | Cognac



3/4" thickness


V1 uniform appearance




US7934
 23½" x 23½" rectified
 60x60 cm



1100028
 11¾" x 23½" rectified
 30x60 cm



MONOCROMATICA | *Leather*



3/4" thickness



V1
uniform
appearance



US7939
 23½" x 23½" rectified
 60x60 cm



1100033
 11¾" x 23½" rectified
 30x60 cm



TERRAZZO | White Black



3/4" thickness



v2 slight variation



US7933
 23 1/2" x 23 1/2" rectified
 60x60 cm



1100027
 11 3/4" x 23 1/2" rectified
 30x60 cm



TERRAZZO | Grey Black



3/4" thickness


v2
slight
variation




US7932
 23 1/2" x 23 1/2" rectified
 60x60 cm



1100026
 11 1/4" x 23 1/2" rectified
 30x60 cm



TERRAZZO | Charcoal



 3/4" thickness


 V2
slight
variation



US7931
23½" x 23½" rectified
60x60 cm



1100025
11¾" x 23½" rectified
30x60 cm



TERRAZZO | Cool White



3/4" thickness


V2
slight
variation



US7929
23 1/2" x 23 1/2" rectified
60x60 cm



1100023
11 3/4" x 23 1/2" rectified
30x60 cm



TERRAZZO | Cool Grey



3/4" thickness


v2
slight
variation




US7930
 23½" x 23½" rectified
 60x60 cm



1100024
 11¾" x 23½" rectified
 30x60 cm



TEX WOOD | Grey



 3/4" thickness

 **V3**
moderate
variation



US7900
23 1/2" x 23 1/2" rectified
60x60 cm



TEX WOOD | *Brown*



3/4" thickness

V3 moderate variation



US7901
23 1/2" x 23 1/2" rectified
60x60 cm



TEX WOOD | Ivory



 3/4" thickness

 **V3**
moderate
variation



US7902
23½" x 23½" rectified
60x60 cm



TIMBER WOOD | *Teak*




3/4" thickness

V3 moderate variation



US7905
23 1/2" x 23 1/2" rectified
60x60 cm



TIMBER WOOD | Ipe'




3/4" thickness

V3 moderate variation



US7906
 23½" x 23½" rectified
 60x60 cm



LAYING INSTRUCTION |

Laying 2 cm - 3/4" in outdoor

Consequently, the size and nature of the porcelain stoneware slabs, due to the pronounced anti-slip surface (which always retains a thin layer of water), special attention should be given to the slope and inclination %, that the customer wants to give to the floor plan and direction laying of the slab stoneware. The % of slope and slope of the floor must meet the architectural choices of the project and the needs for natural runoff of rainwater. These vary according to the geographical area, orientation and exposure of the affected area, if it is completely bare, etc. etc.

By way of example, not binding, of the Swiss office UPI, recommends slopes not less than 1, 5% per linear meter.

Cutting

To cut 2 cm - 3/4" make the measurements needed and mark the part to be removed on the piece, then cut with an electric tool or water-cooled circular construction saw.

The Doghe (grout staves) POPA 2.0 and "TEX/TIMBER surfaces" 60x60 - 23½"x23½" (1 cm - 0.39")

Consequently the special structure (bas-relief grooves) which reproduces a wood grooves effect the exterior staves dimensions of each piece may have subtle differences from inner staves. This due to the caliber of production that can have significant dimensional variations to each production. Unfortunately this affects the outside slats only.

For this reason the products concerned must have a minimum aesthetic tolerances, to improve then we may recommend the following countermeasures:

1. To use pedestals with crosses of at least 4 mm - 0.15" in order to have the same size for the joint (POPA 2.0). In the traditional installation use crosses to 4 mm - 0.15" (the aim is repeating the same internal dimensioning leakage per piece).
2. To lay down the material following always the same production (verifiable from the back of the slab).
3. Adopt the basket diagram laying.

Thermal expansions effects on surfaces

The strong thermal excursions (-15° + 70°) which are subjected the FLAT ROOFS, involve the need to consider the effects on building materials.

Materials that often have among their different COEFFICIENT of dilatation.

The regulations provide for the establishment of special ELASTIC expansion JOINTS in building structures, in the perimeter and in the fractionation of insoles.

Our Flooring as well as having its own THERMAL EXPANSION COEFFICIENT and their dynamic behavior, they lay down and are installed on foundations and structures that move.

They contract and dilate in measure also important depending on the size even for some cm.

The effect that you might encounter in relation to the use of dry flooring is a misalignment of joints in release of raised floor or uncoupling the plastic module. If they would be glued flooring instead, they might break and deteriorate.

It is therefore essential to avoid or limiting the occurrence of these flaws, making a large perimeter joints and avoiding, where possible, the stationing of heavy weights/structures that inhibit the correct movement of the flooring. It is necessary to split up the flooring area in the case of plastic module also at the slope change of the base.

To do this, it is advisable to use the accessories provided in the catalog and elastic joints/shackles available normally at specialty retailers.

Temperature

The product gets hot in the sun.

Darker color more than lighter color.

For more information contact us.

Recommendations for POPA2.0 on elevated installation

The Monolithic product POPA 2.0 self-carrying 2.0 is definitely suitable for external use for support and elevated installation. There is no specific legislation for outdoor products in porcelain in elevation, the closest to our product is relating to the cement slabs (concrete).


To this legislation our POPA 2.0 RESPONDS IMPROVEMENT on all comparative tests, e.g. resists more than 1400 kg per slab (test result as per EN 1339 KN 14 >).

This means, according to the adopted standard, the material is suitable for "COLLECTIVE and public use without LIMITATION of the height of the pedestals or sleepers".

If we compare our product POPA 2.0 to the elevated indoor norms, his weakness point is the LOAD/DYNAMIC HARD body SHOCK (for example a hard object fall such as a hammer or other rigid material of less than 4.5 kg from 40 cm - 16" height) EN 12825.

In fact the particular stiffness of the gres porcelain does not help us, because the gres slab can break or shatter, we must therefore consider this risk and in face of this advise in some uses such as mechanical workshop or where floor heights are higher than the 3.93" (10 cm) using reinforcements to be applied on the back of the slabs:

metal tray



SHOCK CONTROL® protective layer



These applications do not increase the floor weight capacity, but they are just a guarantee against breakage and limit the risk of accidents.

Wind Uplift

When Kronos Porcelain pavers single slab are installed on a pedestal system, they essentially rely on gravity, its own weight equal to 35lb, tight spacing between the pavers and tight containment around the perimeter to keep the pavers in place without movement. The open joint space between pavers allows wind to flow above, below and around the deck surface, which tends to reduce uplift forces somewhat and restricts movement of the pavers.

It should not however be inferred that uplifting of the pavers by wind will never occur as it is difficult, if not impossible, to test for every contingency or circumstance where wind uplift may be possible.

The Saffir-Simpson Hurricane Wind Scale defines wind speeds over 74 mph to be hurricane velocity, where for example it is stated that a Category 1 (74-95mph) storm means: 'Very dangerous winds will produce some damage: Well-constructed frame homes could have damage to roof, shingles, vinyl siding and gutters.' Furthermore, It is generally accepted that the average person standing on the open ground will be rocked around at wind speeds of 35-40mph; it's difficult to stand up and you would stumble frequently.

The only wind uplift test for roofing products known to Kronos is the Florida Building Code 2007 TAS 108 Test Procedure for testing air permeable rigid discontinuous roof systems. Whilst this test procedure may have some relevance to pavers installed in 'floating' deck applications, Kronos engaged the Florida International University International Hurricane Research Center to devise a series of tests to evaluate the resistance of porcelain pavers to wind uplift using the FIU's Wall of Wind facility. Variables incorporated in the test program included different wind angles, pedestal height and type, parapet wall height, paver layout and the use of locking devices along the parapet walls.


This report is intended to provide additional information about wind uplift where ¾" single slab porcelain pavers as supplied by Kronos are installed on fixed or adjustable height pedestals. It should not be construed as a guarantee or warranty of any kind, including but not limited to warranties of merchantability or fitness of porcelain pavers for a specific purpose. None of the information contained in this report is intended to substitute for the engineer's, specifier's, architect's, builder's or contractor's own analysis, investigation, and due diligence regarding the appropriate choice, application and installation of ¾" single slab porcelain pavers on fixed or adjustable height pedestals in any particular location or application, which is not the responsibility of Kronos.

The test report is available on request from Kronos on the strict understanding that it is provided for the exclusive use of the recipient. No reproduction or transmission by facsimile, email or other electronic means is permitted without Kronos specific permission.

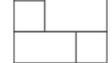
PATTERNS |

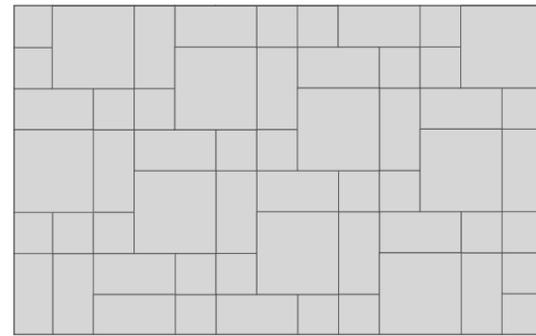
pattern A

	Nr. 1 pcs	23 1/2" x 23 1/2" - 60x60 cm	57,2%
	Nr. 1 pcs	11 3/4" x 23 1/2" - 30x60 cm	28,5%
	Nr. 1 pcs	11 3/4" x 11 3/4" - 30x30 cm	14,3%






pattern B

	Nr. 1 pcs	23 1/2" x 23 1/2" - 60x60 cm	40%
	Nr. 2 pcs	11 3/4" x 23 1/2" - 30x60 cm	40%
	Nr. 2 pcs	11 3/4" x 11 3/4" - 30x30 cm	20%



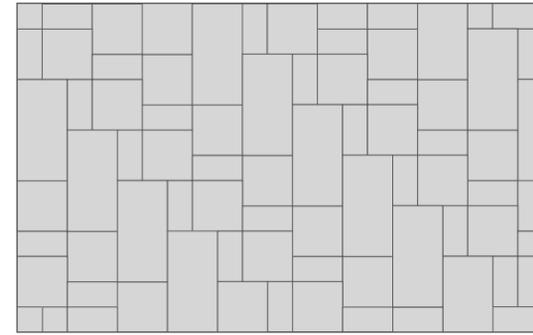
pattern C

	Nr. 2 pcs	23 1/2" x 23 1/2" - 60x60 cm	44,5%
	Nr. 3 pcs	11 3/4" x 23 1/2" - 30x60 cm	33,3%
	Nr. 4 pcs	11 3/4" x 11 3/4" - 30x30 cm	22,2%

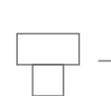



pattern D

	Nr. 1 pcs	23 1/2" x 47 1/2" - 60x120 cm	40%
	Nr. 2 pcs	23 1/2" x 23 1/2" - 60x60 cm	40%
	Nr. 2 pcs	11 3/4" x 23 1/2" - 30x60 cm	20%

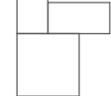



pattern E

	Nr. 1 pcs	23 1/2" x 23 1/2" - 60x60 cm	66,7%
	Nr. 1 pcs	11 3/4" x 11 3/4" - 30x30 cm	33,3%



pattern F

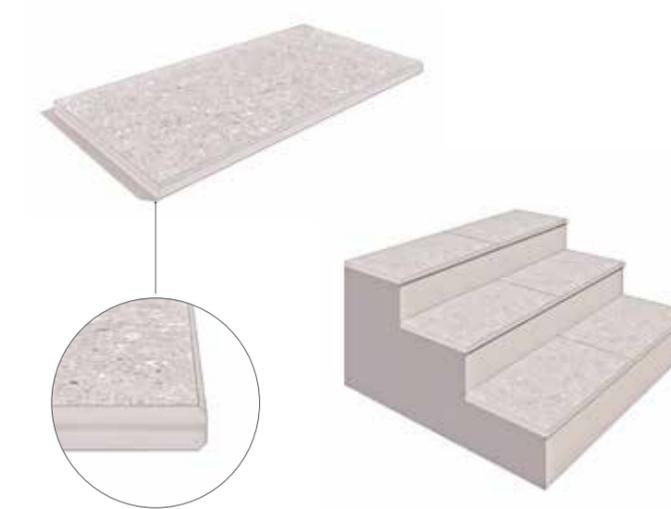
	Nr. 1 pcs	23 1/2" x 23 1/2" - 60x60 cm	50%
	Nr. 2 pcs	11 3/4" x 23 1/2" - 30x60 cm	50%



SPECIAL PIECES |

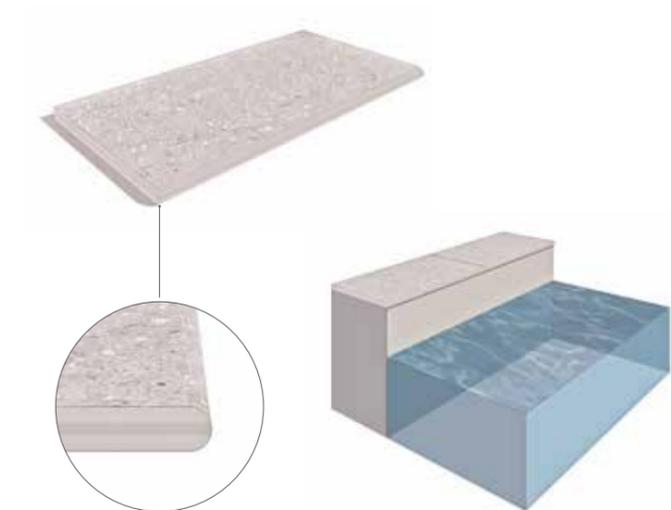
DOUBLE BEVEL COPING

30x60 - 11 3/4" x 23 1/2"
Available in all colours.



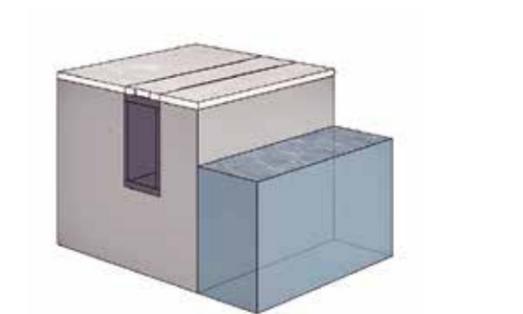
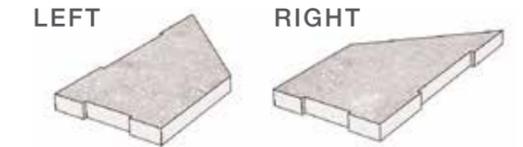
FULL BULLNOSE COPING

30x60 - 11 3/4" x 23 1/2"
Available in all colours.



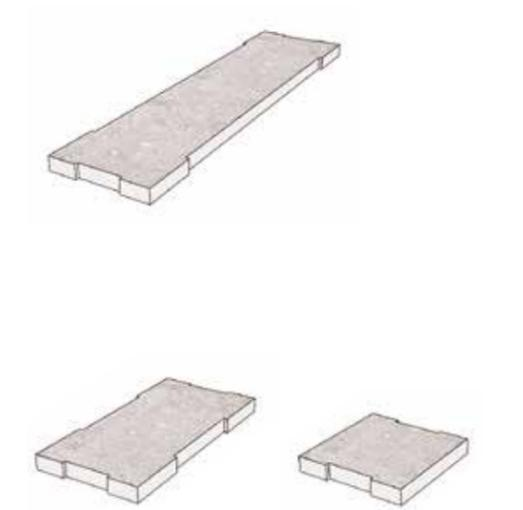
BLIND GRID ANGLE

15x15x30 cm 5 7/8" x 5 7/8" x 1 1/4" rectified
Available in all colours.



BLIND GRID

15x60 cm 5 7/8" x 23 1/2" rectified / 15x30 cm 5 7/8" x 1 1/4" rectified / 15x15 cm 5 7/8" x 5 7/8" rectified
Available in all colours.



PACKAGING

2.0 MONOLITHIC RECTIFIED CERAMIC TILE	Thickness	Unit / Box	SqFt / Box	Boxes / Pallet	SqFt / Pallet	Weight / Box	Weight / M ²	Weight / SqFt	Weight / Pallet	Pallet Size
231/2"x471/8"	3/4" - 20mm	2	15,50	16	248,00	133,77 lb	91,80 lb	8,53 lb	2182 lb	29"x49"
113/4"x471/8"	3/4" - 20mm	4	15,50	16	248,00	138,42 lb	91,80 lb	8,53 lb	2256 lb	29"x49"
231/2"x231/2"	3/4" - 20mm	2	7,75	36	279,00	66,10 lb	91,80 lb	8,53 lb	2421 lb	42"x42"
113/4"x231/2"	3/4" - 20mm	4	7,75	40	310,00	65,79 lb	91,80 lb	8,53 lb	2673 lb	42"x42"
113/4"x113/4"	3/4" - 20mm	5	4,85	45	218,25	41,50 lb	91,80 lb	8,53 lb	1910 lb	42"x42"

SHADE VARIATION



TECHNICAL CHARACTERISTICS

CHARACTERISTIC	ASTM METHOD	INDUSTRY STANDARD	EN METHOD	ISO METHOD	INDUSTRY STANDARD	
Thickness	ASTM C 499	-		ISO 10545-2	-	3/4"
Weight	-	-			-	9 lb/sq. ft
Water absorption	ASTM C 373-88	≤ 0,5%		ISO 10545-3	E ≤ 0,5%	≤ 0.1%
	ASTM C 373	0,5%				Meeting the water absorption criteria of the American national standard PTCA
Breaking strenght	ASTM 1505	2000 lbf (10.9 kN)		ISO 10545-4	Sp > / = 7,5mm S > / = 1300 N	> 2500 lbf
Moduls of rupture	-	-		ISO 10545-4		> 7000 psi
Static load capacity (24"x24" pavers)	-	-	EN 12825		center side center diagonal	> 1700 lbf > 1200 lbf > 1500 lbf
Dynamic load capacity - hand object impact test	-	-	EN 12825		-	Test not passed
Dynamic load capacity - soft object impact test	-	-	EN 12825		-	Test Passed
Bending strenght	-	-	EN 1339		Kn 14,38	Class 14
Impact resistance	-	-		ISO 10545-5	-	> 0.55
Resistance to abrasion	ASTM C 1243-93	Surface wear-resistance properties of glazed vitreous and porcelain tiles		ISO 10545-6	< 175 mm ²	conforms
Frost resistant	ASTM C1026	A tile sample is subjected to repeated porcesses of freezing and thawing. Sample must show no visible defects.		ISO 10545-12	requested	resistant
Resistance to thermal shock	ASTM C 484	requested		ISO 10545-9	requested	resistant
Resistance to chemicals	ASTM C 650	A tile sample is placed in continuous contact with a variety of chemicals for 24 hours. No sample show visible defects.		ISO 10545-13	UB min	UA
Resistance to acids and alkalis	-	-		ISO 10545-13	-	ULA/UHA
Resistance to staining	ASTM C 1378	Surfaces are exposed to staining agents for 24 hours followed by four cleaning procedures. Results are recirdedpost cleaning		ISO 10545-14	-	Class 5
Fire resistance	-	-	EN 3501-1		-	A1-A1 FL
Barefoot ramp test	ANSI A 326.3	-		DIN 51097	-	A+B+C
Shod ramp test	-	-		DIN 51130	-	R11
Static coefficent of friction	ASTM C 1028-2007	-		BOT 3000	-	> 0.60 wet > 0.60 dry
Slip resistance	-	-		DM 236/89 B.C.R.A.	-	> 0.40

